This week in the vegetable garden

Linda Gilkeson

www.lindagilkeson.ca



May 7, 2020: This year's zucchini, lettuce; overwintered chard, broccoli, onions, cauliflower

What to Plant Right Now

Spring planting depends on soil temperature & weather

Feb./March	Peas, onion sets, strawberries
April/May	Salad greens, carrots, beets, potatoes, radishes, scallions, Swiss chard, Chinese cabbage & other leafy greens, Cabbage, broccoli, cauliflower Plant out leeks, onion seedlings, more peas
Mid-May/ Early June	Sweet corn, beans, more peas, more cauliflower Transplant: Peppers, tomatoes, cucumbers, squash, melons, sweet basil






Protect Carrots from Carrot Rust Fly

Cover with insect netting or floating row cover before seedlings emerge





The soil is warm enough for beans



....but if pillbugs are a problem you may still want to start them indoors first






First planting of corn started indoors: Needs 18-21^oC for germination







Garlic scapes are coming soon...



When to plant winter crops

Planting dates are critical

Plants need enough growing time to reach full size before winter

Late May-early June	Brussels sprouts, winter cabbage, parsnips
Mid- to Late June	Purple sprouting broccoli, winter cauliflower and cabbage, parsnips
Early July	Carrots, beets, rutabagas, endive & radicchio, Swiss chard/leaf beet, kohlrabi
Late July to early August	Arugula, hardy lettuce, mizuna, collards, kale, winter radish, leaf mustards, mustard spinach, Chinese greens, spinach, winter onions & scallions, broccoli raab
Late August to mid-September	Corn salad, cilantro, arugula, winter lettuce

End of May

Start seeds of:

- Brussels sprouts (this timing avoids aphid damage in sprouts)
- Long season winter cabbage: e.g., 'January King', 'Danish Ballhead', 'Langedijker Red' (120-180 days)

Make sure you have seeds for later plantings of winter harvest crops



Winter harvest planting dates

From my home page lindagilkeson.ca

- Print out a winter planting chart & keep in on the fridge
- Join Linda's List for food gardening reminders by email




www.lindagilkeson.ca

Choose hardy varieties for overwintering

Winter cauliflower & broccoli differ from summer varieties

Some varieties of lettuce, leeks, endives, leafy greens are very frost-hardy, but some are not





'Galleon' cauliflower

Sowing in summer


Soil dries out quickly & can be too warm for germination

- Cover seeds with slightly deeper layer of soil
- Press firmly to improve contact with moist soil below
- Shade soil: burlap, newspaper, opaque white plastic sheets
- Check moisture often
- Uncover when first shoot shows

Soil can be too warm for lettuce, carrots, parsnips, corn salad to germinate >




Remember to shade seedlings in hot weather: Shade cloth, lathwork



10 days ago



Denser planting makes the most use of garden space



A 2-inch chicken wire template



Thinning: 'Dense' doesn't mean overcrowded




Inter-planting

Plants occupy different root zones or mature at different times:

Example, in order of harvest:

- Spring lettuce
- Early cauliflower
- Summer broccoli (yellow circles)





Today: Time to harvest lettuce



Other Inter-planting

 Lettuce between new strawberry plants, winter broccoli, Br. sprouts


Radishes among carrots

Lettuce between Brussel sprouts






Winter cabbage family: Plant between



Happy gardening!



To be added to Linda's List for gardening reminders: lindagilkeson.ca